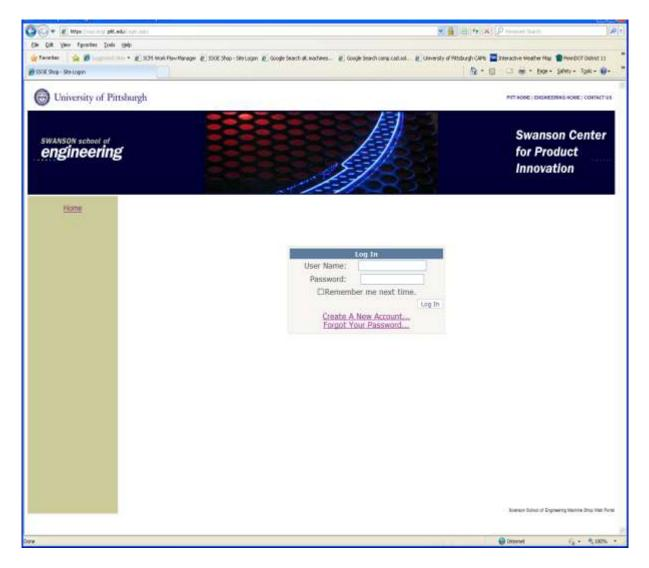
How to interface with the Swanson Center for Product Innovation using the Web Portal

Rapid Prototyping and Reverse Engineering Labs –G15/G17

Research Machine Shop SB76/SB16

Electronics Shop SB17

http//scpi.engr.pitt.edu



Create New Account

Click on Create A New Account

Sign Up for Your New Account

University of Pittsburgh		INTERNET (DECOMPOSITION ACME) (2187421
waxson school of engineering		Swanson Center for Product Innovation
Course	Highs tip for Your House Account.	

You *MUST* use your Pitt CSSD user name.

(Typically your initials and a 2 or 3 digit number)

Please observe the rules for creating a password

You may use another email address such as Gmail or Hotmail.

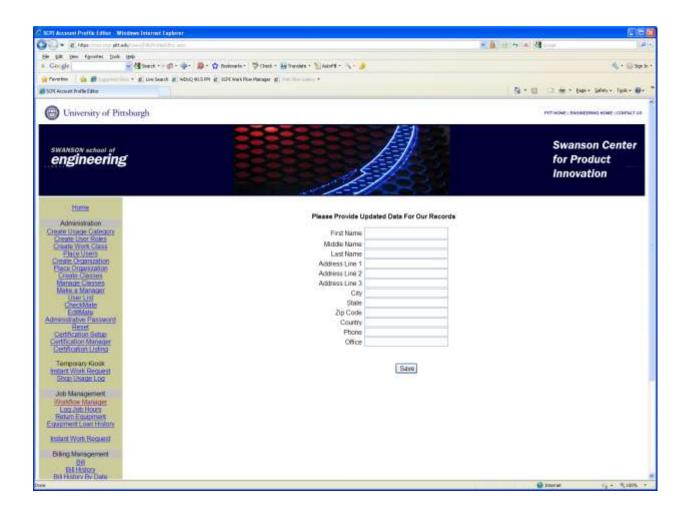
Choose a Security Question and Answer so we may send you a new password in case you forget yours

Choose *Faculty User* if you are a University faculty member.

Choose *Student User* if you are a current undergrad or graduate student.

Choose Staff User if you are a current University staff member

Update Data (optional)



Adding Associations



Why are you using the Swanson Center?

If you are a faculty member:

Choose the Faculty radio button and select the school -> department->finish

If you are a student doing work for a faculty member (Ex. research or special project):

Choose the Faculty radio button and select the school -> department -> faculty->add->finish

NOTE:

If your Department or Advisor is not in the system use the **Send Invite** or **Request options** on the right side of the page

If you are a student doing work for a class and you are NOT working in a team environment:

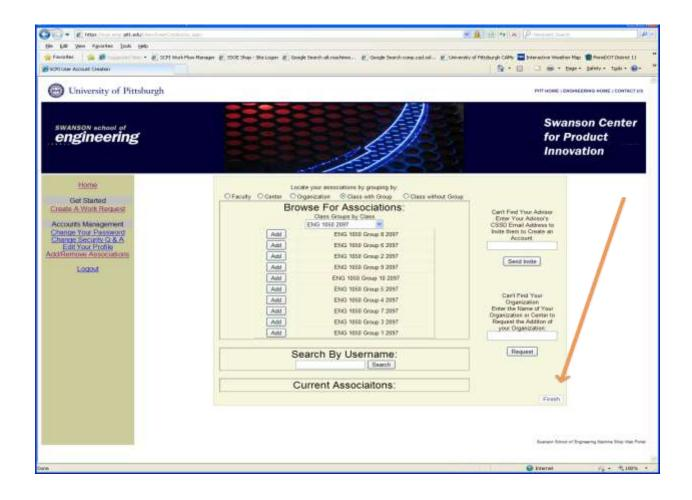
Choose the class radio button **Class without Group** (please check with Andy Holmes to make sure your class has been added to the list)

If you are a student doing work for a class with a group Ex. Senior Design:

Choose the class radio button **Class with Group** then choose the group that matches your class and term.

For Class Work you will need to associate to a "class group"

Associating to a Group



Add Group then Click Finish

You now have access to the Swanson Center Portal to:

- Submit work orders to the Machine Shop
- Submit work orders to the Electronics Shop
- Log into the Swanson RPRE labs and use the facility
- Log into the Student machine shop
- Borrow tools