BOCA Project Suitability, Design and Construction

Bonded Concrete Overlay of Asphalt Pavements Mechanistic-Empirical Design Guide (BCOA – ME)





Julie M. Vandenbossche, P.E., Ph.D. University of Pittsburgh

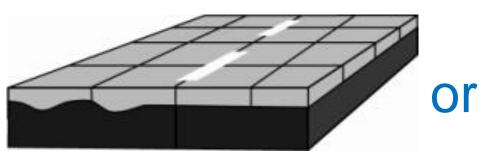
FHWA Pooled Fund Study TPF 5-165

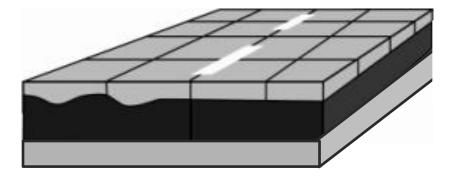


Definition

Whitetopping or BCOA - Bonded concrete overlays of existing HMA surfaces.

(Typically 3 to 5 in thick for highways)





Composite pavement

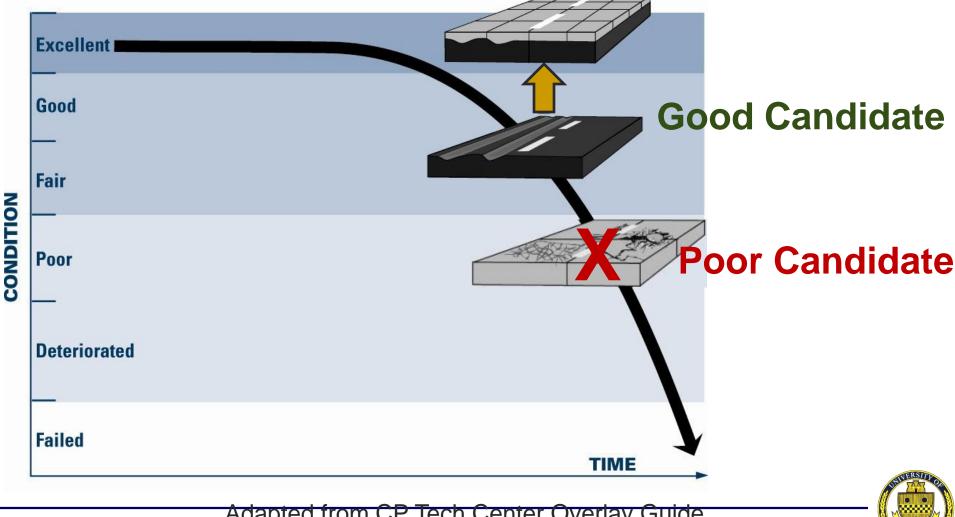


HMA pavement

Purpose

- Increase structural capacity
- Eliminate surface defects
- Improve surface friction, noise and rideability



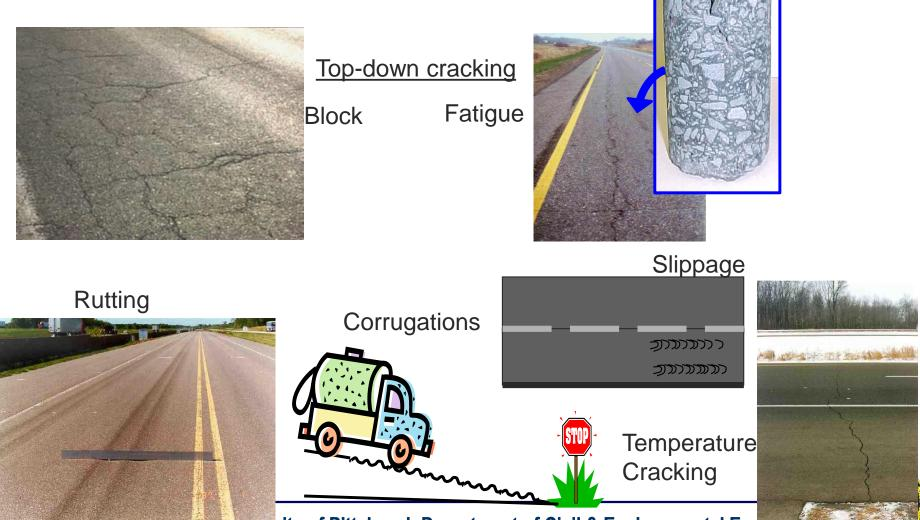


Adapted from CP Tech Center Overlay Guide University of Pittsburgh Department of Civil & Environmental Engineering

COL	Excellent		
	Good	Good	Candidate
	Fair		
	Poor		REPAIRS
	 Deteriorated		
	Failed	TIME	NERED
		Adapted from CP Tech Center Overlay Guide	

- Good Candidate:
 - Stable support conditions (Localized weak areas can be strengthened)
 - Surface distresses
 - Temperature cracking
 - Min. of 3 to 4 in of HMA remaining after milling
- Poor Candidate:
 - Significant structural deterioration
 - Stripping of HMA layers
 - Poor drainage
 - Inadequate or uneven support conditions





- Gather historical records
- Site visit
- Coring
- FWD testing (optional)



Gather historical records

- Original design, construction and material testing records
- Traffic data
- Performance data
- Previous maintenance and repair records



Site visit

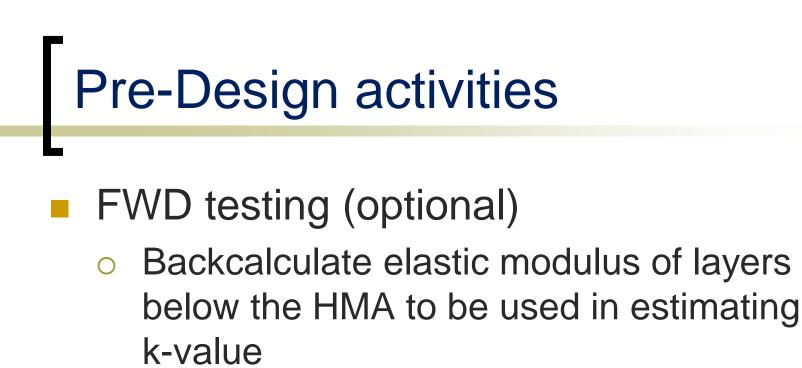
- Distress type, severity & quantity
- Min. vertical clearance
- Grade restrictions
- Drainage issues
- Shoulder condtion



Coring

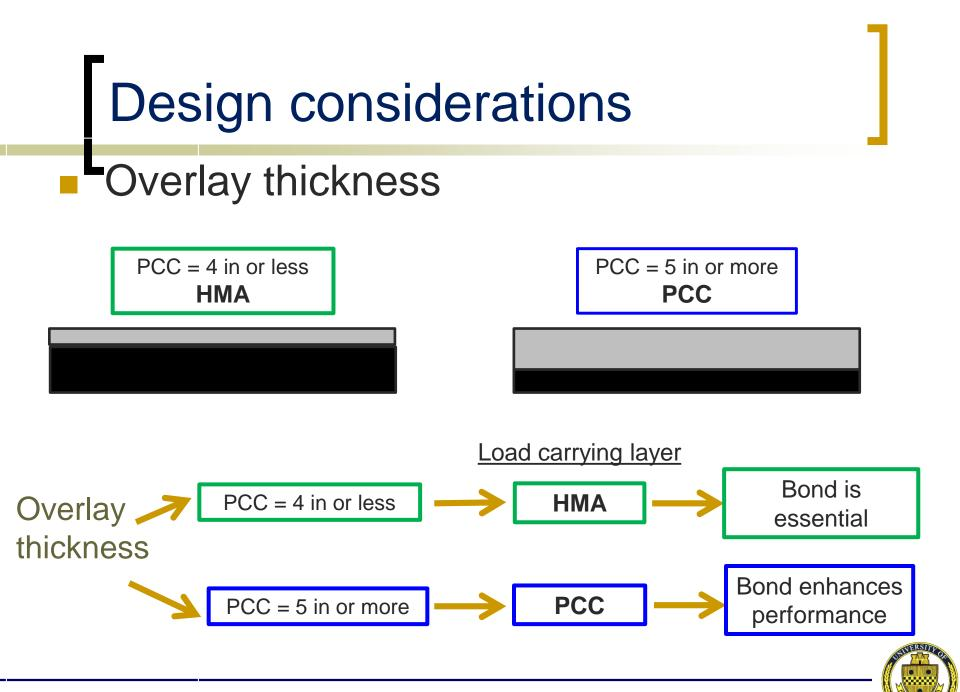
- Layer thicknesses
- Location of HMA lifts
- Evidence of raveling
- Sampling and material testing (optional)





Note: The elastic modulus of the HMA layer is established based on the % fatigue cracking and does not need to be determined using FWD data.





Overlay thickness





4 in PCC 6 in HMA



6 in PCC 4 in HMA




Design considerations Overlay thickness



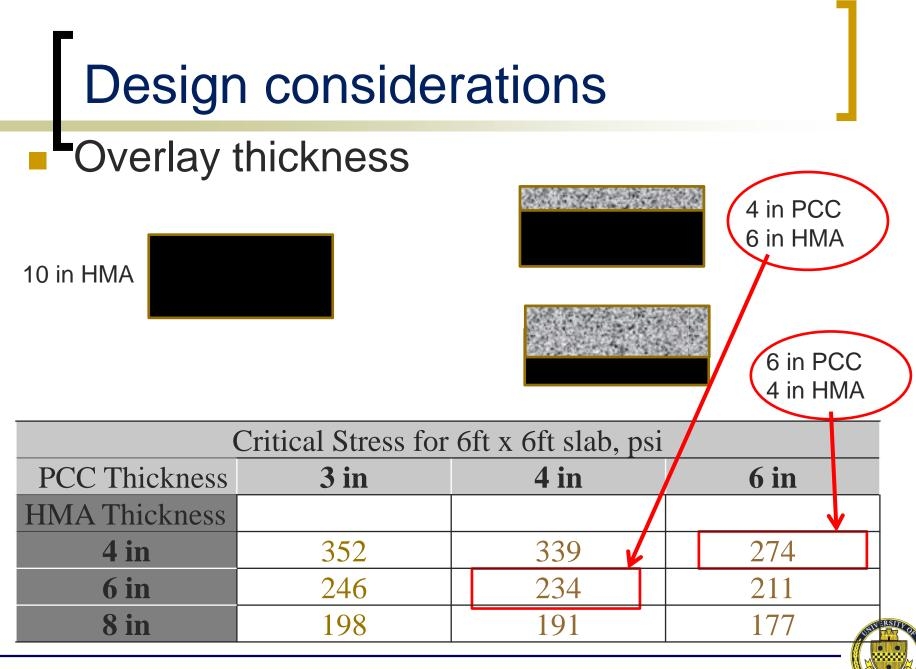


4 in PCC 6 in HMA



6 in PCC 4 in HMA

Critical Stress for 6ft x 6ft slab, psi					
PCC Thickness	3 in	4 in	6 in		
HMA Thickness					
4 in	352	339	274		
6 in	246	234	211		
8 in	198	191	177		



Joint layout selection

- Try to avoid placing longitudinal joints in the wheelpath
- Smaller slab sizes reduces overlay thickness with slab sizes <u>></u> 6ft
 - Economics (Smaller slab size requires more lineal ft of joints to saw, seal and maintain but less concrete needed.)
 - Vertical clearance issues
- Thicker milling depth required to remove surface distress: Lager slab size can be accommodated if existing pavement elevation must be maintained



- Consider using dowel and tie bars when...
 - Overlay thickness <a> 5 in
 - Extended life is desired on heavily trafficked roadways
- Sawing and sealing
 - T/3 saw depth needed
 - ¼ reservoir with asphalt sealant (min. requirements)

*Limited amount of data available indicates increase in performance achieved b sealing was equival denivors an oir Ritts as ghild and the solution of the solu



Sealed

Unsealed

Increase in performance achieved by sealing was equivalent to an increase in overlay thickness of 0.5 in.

Unsealed

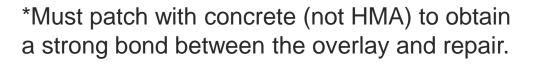


Fiber in concrete mixture

- Consider using when overlay thickness
 4in
- Only structural fibers should be considered
- Fiber type and quantity should be selected such that a minimum residual strength of 20 % is achieved



HMA Distress	Possible repair
Rutting \geq 2 in	Milling
Corrugations & slippage	Milling
Temperature cracking	Clean and fill or localized debonding
High or med. severity fatigue cracking	Full-depth concrete patch*
Pothole	Full-depth concrete patch*





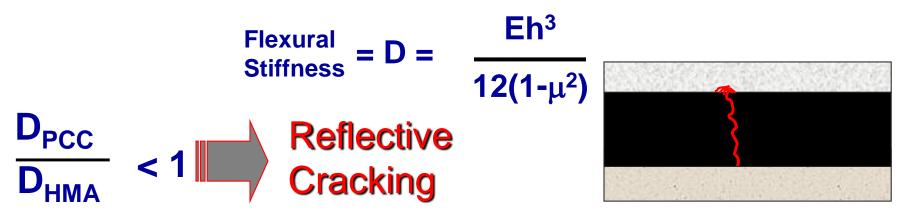
Temperature cracking:

- Crack width > max. agg size in overlay
 Fill prior to paving
 - Emulsion
 - Slurry
 - o Sand



Temperature cracking

- Crack width < max. agg size in overlay</p>
- Flexural stiffness of PCC < flexural stiffness of HMA</p>



Debond locally along the crack to prevent reflective cracking




Temperature cracking

- Crack width < max. agg size in overlay</p>
- Flexural stiffness of PCC < flexural stiffness of HMA
 Debond locally along the crack to prevent reflective cracking.

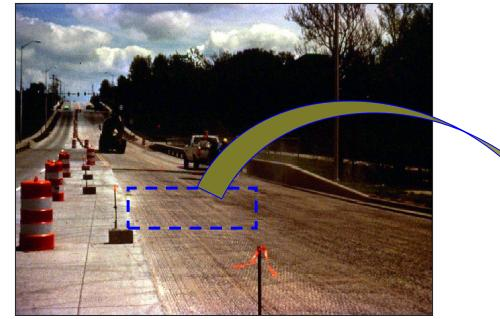




- Milling enhances bond, especially for overlays < 4 in thick</p>
 - Milling depth required
 - Remove surface distortions > 2 in deep
 - Match curb or adjacent structure elevations
 - Meet min. vertical clearance requirements
 - Changes in the cross slope should be accounted for in the surface layer







Clean surface

- o Sweeper
- Compressed air



- Mist surface
 - Reduces surface temp.
 - Reduces moisture absorption from concrete mix
- Place concrete
 - o Paver
 - Clarey screed





gh Department of Civil & Environmental Engineering

- Finish
- Apply curing compound Good curing practices are essential!
- Saw joints to depth of T/3
- Seal joint





University of Pittsburgh Departn



Concrete Overlay Guide

Excellent Resource!

